

PONTEX POLYBLEND CO., LTD.

Investor Conference 2022 Q3 Operating Results

2022/11/24



Disclaimer

This briefing may contains forward-looking statements that will affect the Company's inferred views on the development of the industry in the future due to uncertainty risks, actual results may differ materially from these forward-looking expectations, and the Company is not responsible for updating or reminding the Company from time to time in the event of changes or adjustments in the future.

The financial information in this briefing has been prepared in accordance with ifrs, international accounting standards, has been reviewed by accountants and has been submitted to the Board of Directors of the Company.

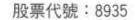
精 進 創 新 ・ ・ ・ ・ 永 續 邦 泰



Agenda

- ➤ Company Profile
- ➤ Operational Overview
- >2022 Q3 Financial Results
- >Q&A

精 進 創 新 🌎 🔸 🗼 永 續 邦 泰





價值分享

Company Profile

精 進 創 新 🌎 🔸 🗼 永 續 邦 泰



專業 創新

價值分享

Milestones

1982-Founded and started production (December 21, 1982)

1990-Expansion of the new Pontex factory in Tanzi, Taichung

2007-Dongguan Changming Factory was established

2017-VietNam Pontex began to operate

2020- Qingyuan Pontex began to operate

1984-Became Nike's OEM injection outsole and components supplier

2002- Pontex was listing on the Over-The-Counter Market

2016-Became Crocs's OEM partner

2019- Dongguan Changming factory was relocated to Qingyuan

2022-40th Anniversary

精 進 創 新

永續 邦泰



■Group Stronghold



Qingyuan Pontex-

◆Equipment ◆ Composite production base Address: Qingyuan City, Guangdong Province Qingxin District Taiping Town Longwan Industrial Park Covers an area of about 86,60 square meters (130acres)



- ◆Composite production base/
- ◆R&D center

Address: Longxing Ln., Sec. 2, Fengxing Rd., Tanzi Dist., Taichung City

Covers an area of about 34,700 square meters





VietNam Pontex-

◆Equipment ◆Composite production base Address: My Phuoc II Industrial Part, Binh Duong **Province**

Covers an area of about 50,000 square meters

180

股票代號:8935



專業創新

價值分享

Operational Overview

精 進 創 新 🌎 🔸 🗼 永 續 邦 泰

■Two major business divisions

Revenue ratio: 70%~80%

Revenue ratio: 20%~30%

Equipment Injection

- ◆Sneakers outsole
- →Elastic plastics: Soccer shoes, Baseball shoes,Football boots,Golf shoes.
- →Non-elastic plastics: Bicycle shoes...
- ◆Casual shoes and accessories Injection
- ◆Sneaker parts injection
- ◆Other injection(non-shoes)

Plastic Compound Material

- ◆Engineering modified plastic
- ◆Biodegradable materials
- Recycled materials
- ◆Electroplatable High-Density Plastic
- ◆Other High Specification Materials
- ◆Profile extrusion

精 進 創 新 🔹 🔹 永 續 邦 泰


值 分 享



Equipment Injection

Pontex equipment injection business is specialized in the production of ball spike soles, bicycle soles, various sports shoes spare parts and fashionable casual uppers and other products. The foundry service covers international leading brands, and its technical reputation is well-known in the industry.

Major OEM Brand Customers:



All trademarks are quoted from the official website of each brand

精進創新

永續邦泰

股票代號:8935



專業創新

價值分享





精進創新 永續邦泰



價值分享







LiteRide 360 series (photos of finished shoes are quoted from CROCS official website)



Comprehensive shoes


精 進 創 新 ・ 永 續 邦 泰





價值分享

Fizik Bicycle Sole



精進創新

永續邦泰



■Plastic Compound Material

In the past 40 years, Pontex composite materials business has continuously improved and improved its research and development, focusing on the development of multiple industrial materials such as the automobile and motorcycle industry, 3C electronics industry, agricultural machinery industry, furniture industry, and daily necessities industry.

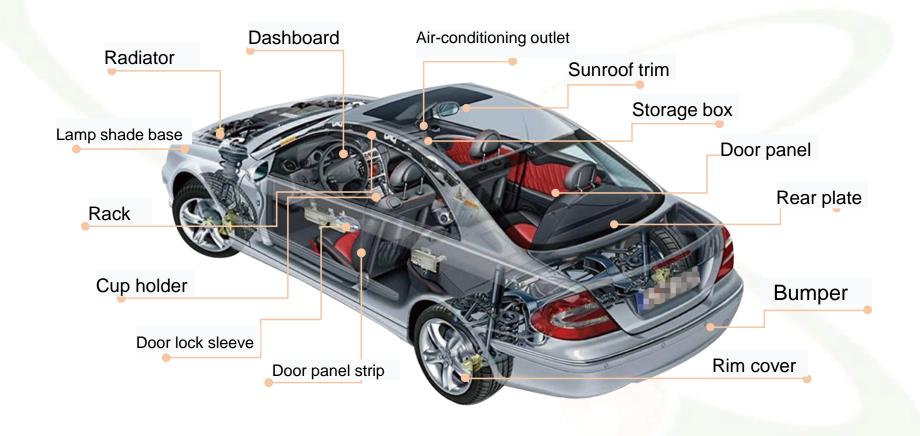
Since 2010, Pontex Green Polymer Materials R&D Center has been established to grasp the global environmental protection trend in advance. In recent years, in response to the serious issues of limiting (reducing) plastics and net zero carbon emissions, it has actively expanded the recycling economy of plastic recycling and improved the application of biodegradable materials. field, self-developed high-standard patented materials..., provide more competitive materials to meet the needs of domestic and foreign customers!

精 進 創 新 ・ ・ ・ ・ 永 續 邦 泰

價值分享



Automotive industry applications



精 進 創 新 🔸 👚 永 續 邦 泰







◆Plastic materials replace metal applications





價值分享







賈 值 分 享

Biodegradable plastic materials applications



Pontex Biodegradable Materials Registered Trademark (Bio-Star)

精 進 創 新 🔹 🔹 永 續 邦 泰



價值分享

Recycled plastic applications

(PCR post-consumer plastic/zero industrial waste circular economy)



Application products

精 進 創 新 ・ 永 續



價值分享

Electroplatable High-Density Plastic application

(PTX patented plastic materials)



Faucet / Shower Head / Cosmetic Box / Handle / Grip

精 進 創 新 ・ 永 續 邦 泰

股票代號:8935



專業創新 • 價值分享

2022 Q3 Financial Results

精 進 創 新 🌎 🔸 🗼 永 續 邦 泰



價值分享

■ Statement of Comprehensive Income (Consolidated)

Amount: NT\$Thousand

	2022Q	1	2022Q2		2022Q3		2021Q3	
Operating Revenue	266,416	100%	332,621	100%	258,906	100%	345,622	100%
Operating Cost	(228,128)	-86%	(277,464)	-83%	(218,445)	-84%	(294,490)	-85%
Gross Profit	38,288	14%	55,157	17%	40,461	16%	51,132	15%
Operating Expenses	(36,026)	-14%	(42,402)	-13%	(37,826)	-15%	(39,249)	-11%
Net Operating Income	2,262	0.8%	12,755	3.8%	2,635	1.0%	11,883	3.4%
Non-Operating Income and Expenses	13	0.0%	5,866	1.8%	3,927	1.5%	8	0.0%
Profit before Tax	2,275	0.9%	18,621	5.6%	6,562	2.5%	11,891	3.4%
Profit	1,823	0.7%	23,542	7.1%	5,353	2.1%	11,183	3.2%
Earnings Per Share(NT\$)	0.02		0.28		0.06		0.13	
Earnings Per Share was calculated based on total weighted average number of ordinary shares outstanding (thousand shares)	84,300		84,300		84,300		84,300	

精 進 創 新 ・ ・ ・ 永 續 邦 泰



專業 創新

質値 分享

■Statement of Comprehensive Income (Consolidated)

Amount: NT\$Thousand

	Total Q1 to Q3 2022		Total Q1 to Q3 2021		Differences amount	
Operating Revenue	857,943	100%	1,073,158	100%	(215,215)	-20%
Operating Cost	(724,037)	-84%	(897,535)	-84%	(173,498)	19%
Gross Profit	133,906	16%	175,623	16%	(41,717)	-24%
Operating Expenses	(116,254)	-14%	(115,278)	-11%	976	1%
Net Operating Income	17,652	2.1%	60,345	5.6%	(42,693)	-71%
Non-Operating Income and Expenses	9,806	1.1%	(11,168)	-1.0%	20,974	188%
Profit before Tax	27,458	3.2%	49,177	4.6%	(21,719)	-44%
Profit	30,718	3.6%	52,825	4.9%	(22,107)	-42%
Earnings Per Share(NT\$)	0.36		0.63			

Earnings Per Share was calculated based on total weighted average number of ordinary shares outstanding (thousand shares)

84,300

84,300

精 進 創 新 🔹 🔹 永 續 邦 泰



價值分享

■Balance Sheet Highlights (Consolidated)

Amount: NT\$Thousand

	2022.09.30	2021.12.31	2021.09.30
Cash and cash equivalents	180,209	112,146	141,823
Notes and accounts receivable,net	271,624	303,443	321,879
Inventories	278,669	281,387	289,600
Property, plant and equipment	738,079	750,642	774,196
Other assets	294,421	320,126	350,375
Total Assets	1,763,002	1,767,744	1,877,873
Current Liabilities	617,813	661,518	708,389
Non-current Liabilities	292,178	322,553	339,547
Total Equity	853,011	783,673	829,937
Net Worth/Share(NT\$)	10.12	9.30	9.85
Net worth per share was calculated based on total shares outstanding (thousand shares)	84,300	84,300	84,300

精 進 創 新 🔹 🔹 永 續 邦 泰



價值分享

■Key Financial Ratios (Consolidated)

AR	Turnover(Days)
		- ,

Inventory Turnover(Days)

AP Turnover(Days)

Cash Conversion Cycle(Days)

ROE(annualized)

Current ratio

Fin.Debt(Included long term and short term financial debts)

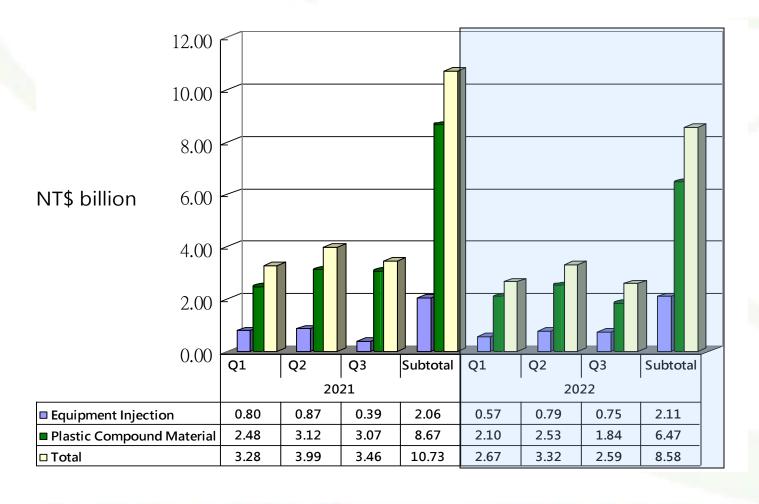
2022.09.30	2021.12.31	2021.09.30
91	84	84
120	91	90
43	45	47
168	130	127
5.00%	5.59%	8.79%
126.95%	117.06%	120.89%
44.47%	47.15%	46.46%

精 進 創 新 ・ ・ ・ ・ 永 續 邦 泰



價值分享

■ Revenue Breakdown by Divisions



精 進 創 新 ・ ・ ・ 永 續 邦 寿

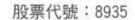
股票代號:8935



專業創新 價值分享

Q&A

精進創新 永續邦泰





價值分享

Thank You!



精 進 創 新 ・ 永 續 邦